

xello

Meet Xello
An introduction

Meet Xello!

Contents

- 1. Creating successful futures
- 2. The student journey
- 3. The program
- 4. Educator tools
- 5. Get started!



Creating Successful Futures

Xello helps students plan their own unique journey

Xello is engaging, fun-to-use software students can access online, even from their phones. It helps them create their very own, unique roadmap for future success.





Creating Successful Outcomes

Increase Engagement & Achievement



Students are more likely to reach their academic potential when they understand how education links to their future goals. With Xello engagement levels, achievement, and graduation rates improve.

Enable Successful Transitions



Students face many transitions in school. Xello equips them with the knowledge and insights needed to navigate these critical transitions with informed decisions aligned to their aspirations.

Every Student Future Ready



As students gain self-knowledge with Xello, they update and save careers, schools, programs, and experiences to form a vibrant, visual roadmap for their future that's easy to update and share.



The Student Journey

Build Self-knowledge



Students define their interests, skills, preferences and aspirations so they can explore the opportunities right for them.

Explore Options




Students learn about career possibilities and educational pathways by exploring rich engaging content and lessons.

Create a Plan



Students create dynamic actionable plans that outline the steps needed to achieve school, career and life goals.

Learn & Reassess

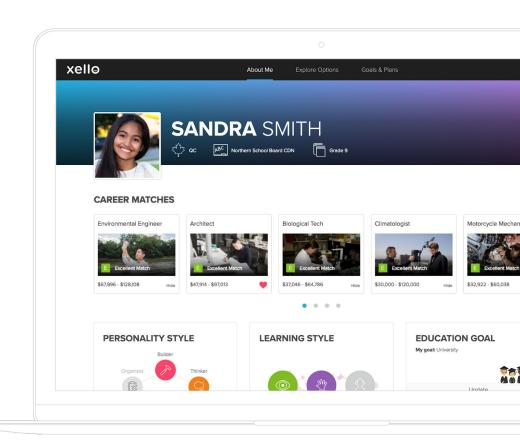


As students gain experience, knowledge, and skills, they can reassess and change their plans for the future.



Students complete assessments, analyze skills and interests, and reflect on experiences to build self-knowledge

Interactive elements encourage students to dig deeper. A variety of cards represent activities students can complete. The cards start off grey and fill in as students work through them.

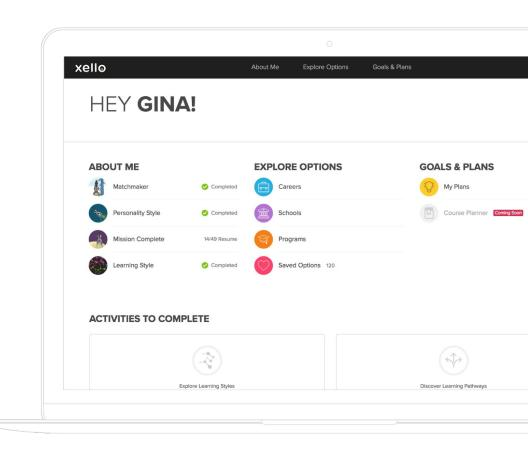




The Program

Students navigate three pillars of discovery

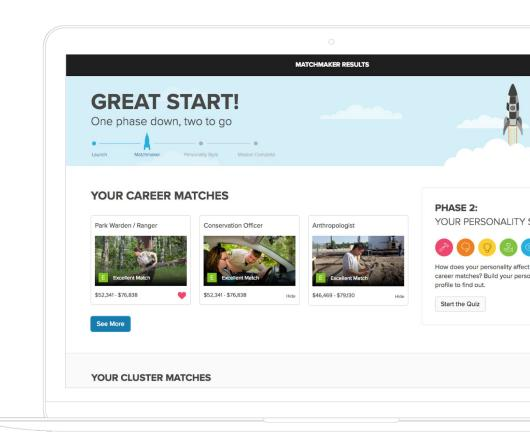
Activities and content are organized into About Me, Explore Options, and Goals & Plans. Each section helps simplify important decisions and shows how elements are interconnected.





Students connect interests directly to careers

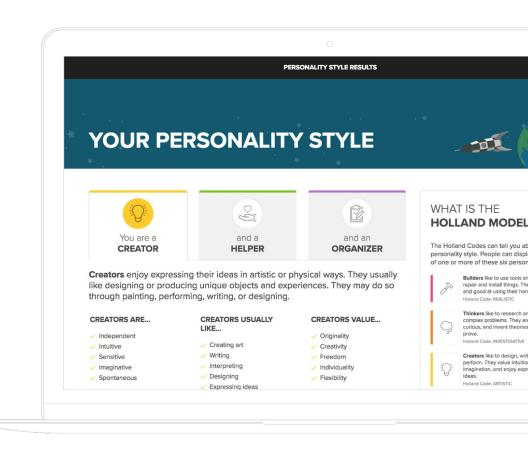
The powerful career-match assessment allows students to save progress at any time and see results after answering a small set of questions. Over time, they can complete all questions to strengthen how careers are rated for them.





Students learn about their personality

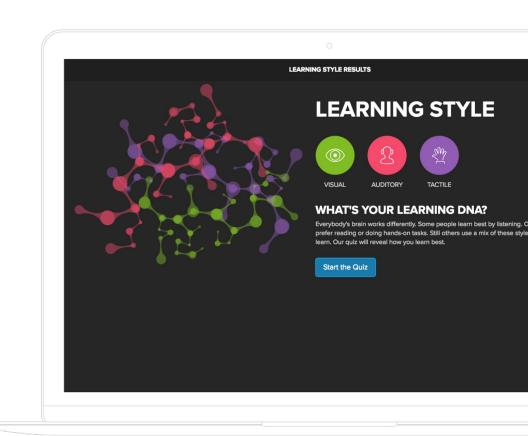
Based on the Holland Model, their Personality Profile helps students better understand who they are and how that impacts their career matches.





Students understand how they best learn

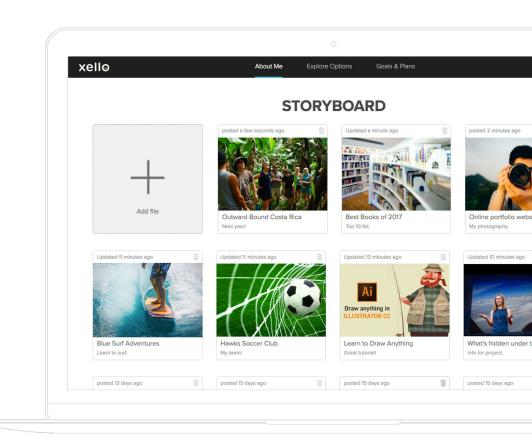
A Learning Styles inventory provides students insights on how they learn, which can help them with planning their education and career.





Storyboard lets students tell their own story

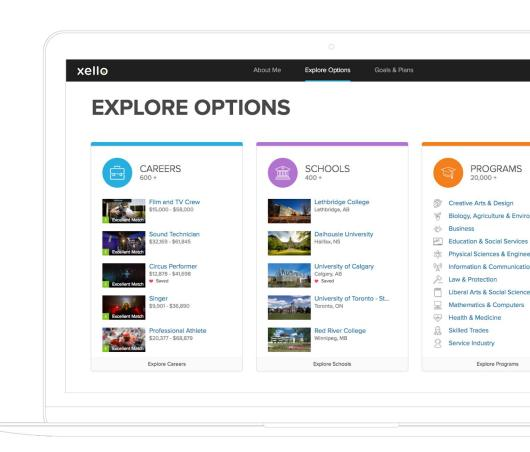
Students create a digital portfolio by uploading files, adding links, and including resources from Facebook, Google Drive, and YouTube. They can showcase their interests and accomplishments.





Students investigate possibilities in Explore Options

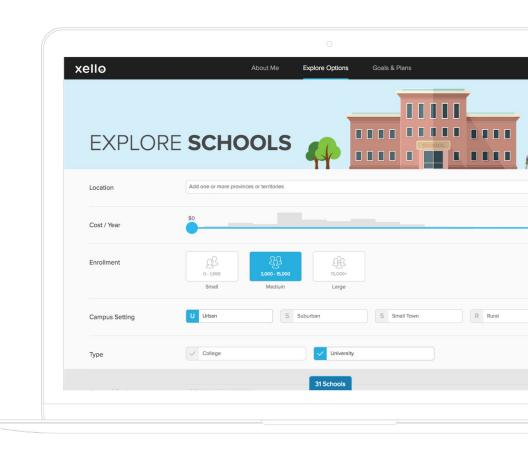
Xello contains a wealth of student-friendly content about careers, colleges, universities, programs, and majors. Profiles are written to a 6th grade reading level and tested with students to ensure relevance.





Lightning fast search for helpful research

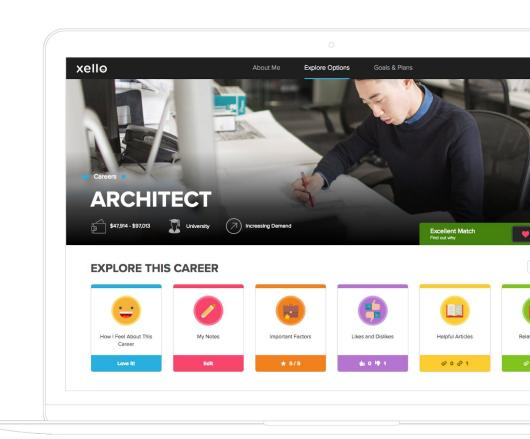
Robust search filters encourage students to think through factors important to them in considering careers (salary, demand, education level), schools (size, location, costs, application requirements) and programs of study (type, location).





Content that engages students

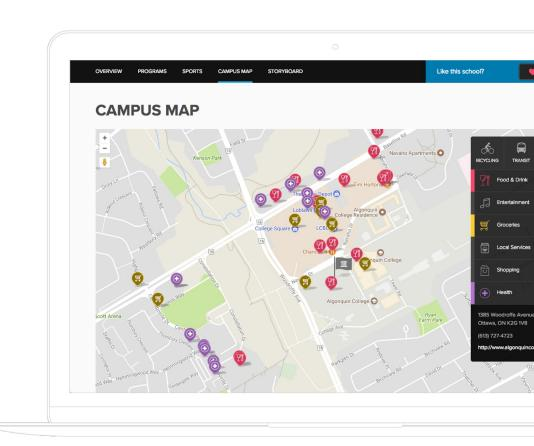
Single-page, scrollable profiles include original content tailored to students. Career photos feature real people on the job and show the diversity of the modern workforce.





Interactive maps help students see themselves on campus

To help students imagine themselves attending a particular school, Xello features an interactive campus map that lets them see what's nearby. They can even compete a virtual tour using Google Street View.

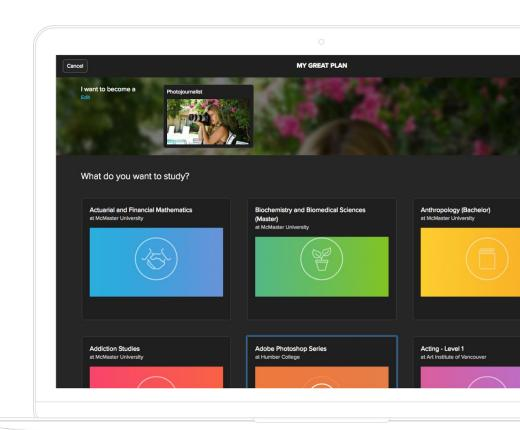




Goals & Plans

Students connect the pieces in Goals & Plans

With two primary components—a visual planning tool and a high school course planner—students connect the pieces and move from exploration to planning and action.

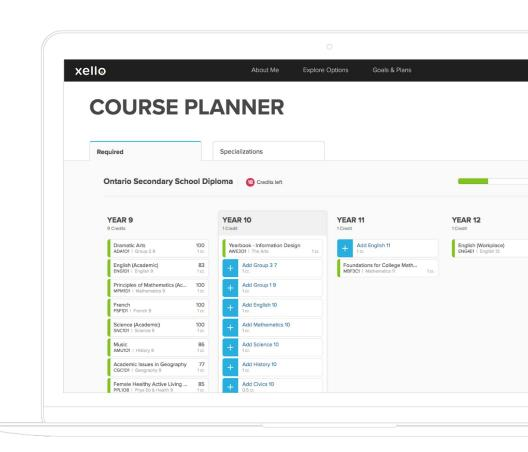




Goals & Plans

Course planning connects school to future plans

Xello integrates student course history so students can create accurate course plans aligned to their long-term goals. Validation ensures that students have the proper prerequisites and are on track to graduate.

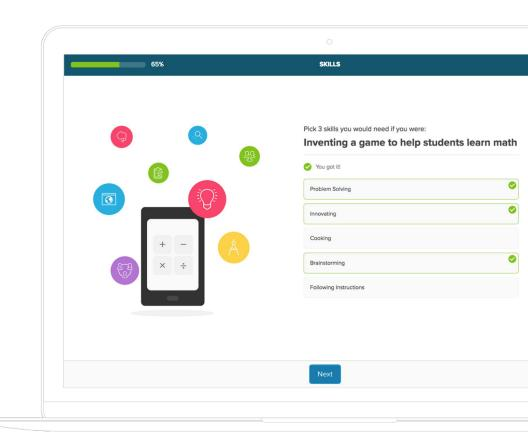




Learn and Reassess

Interactive lessons deepen learning

Xello features interactive activities that you can weave into your curriculum, assign as self-paced lessons, and use as milestones for program usage.

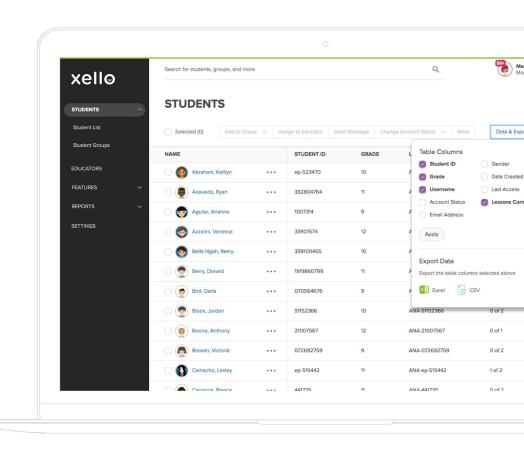




Manage Students

Supporting students with Xello

Tools for educators let you customize your students' experience, create assignments, and track their progress.

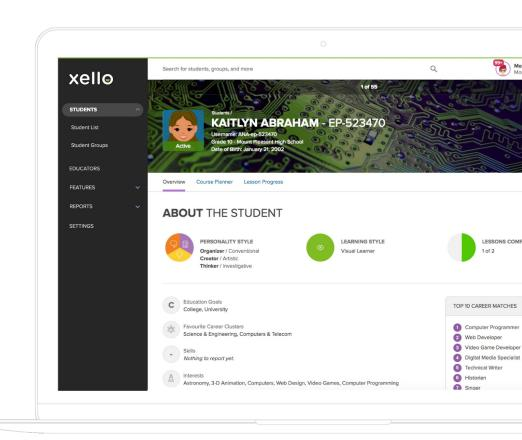




Track Student Progress

Insights to inform teaching and guidance

Comprehensive student profiles help educators understand who students are and how they're progressing toward their goals.

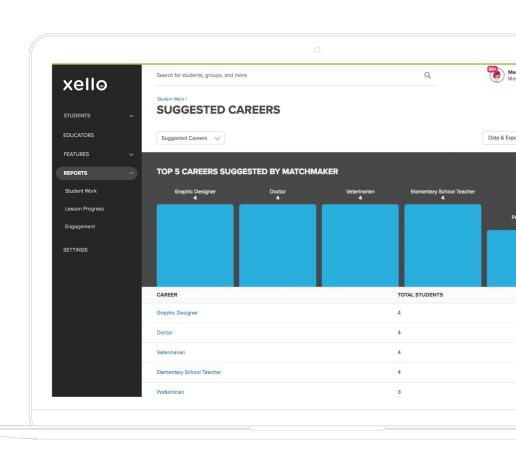




Run Reports

Reports strengthen readiness programs

You can gain valuable insight into the activities and aspirations of your students. This information can help plan activities and resources, identify students who need support, and evaluate students' future-readiness.

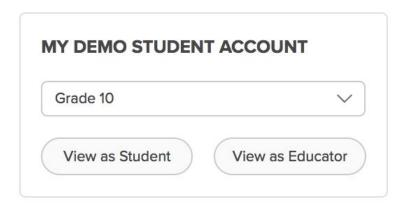




Jump In And Get Started

Access your demo account to explore

Xello offers every educator a personal student demo account so they can see what students see when they log in. This is your own sandbox you can use to learn about the program, demonstrate it in class, or train colleagues. You can access your student demo account from your dashboard.





Help & Training

Help when you need it. Simply click on the blue question mark at the bottom of the page in Educator Tools to access articles and help topics.



Contact Us

Client solutions is available to help at help@xello.world or +1 (800) 965 8541, option 1.





We're here to help

Contact us any time.

+1 (800) 965-8541 | www.xello.world